Highland Park Track



Standard Features

- Loose/Attached back
- Duraloft seat cushion
- Hand tied/Hard edge

Product Overview

Shown with track arm (other arms available)

Armside hold down

clips on bench seat

• 1 Pair #20 pillows

- 5 widths plus sectional and chaise options
- 3 seat depths
- 4 legs, 7 finishes
- 6 backs, loose or attached
- Multiple back over seat options
- Optional double needle stitch
- Optional contrast welt
- Optional nailhead trim

Product Dimensions

• Outside:	Depth	D: 33, 35, or 37
	Height	H: 36
 Inside: 	Seat Depth	SD: 20, 22, or 24
	Seat Height	SH: 19" for all base treatments

Available Frames:

Chair: 31" Love Seat: 54" Three Quarter: 68" Sofa: 78" Sectionals

Notes

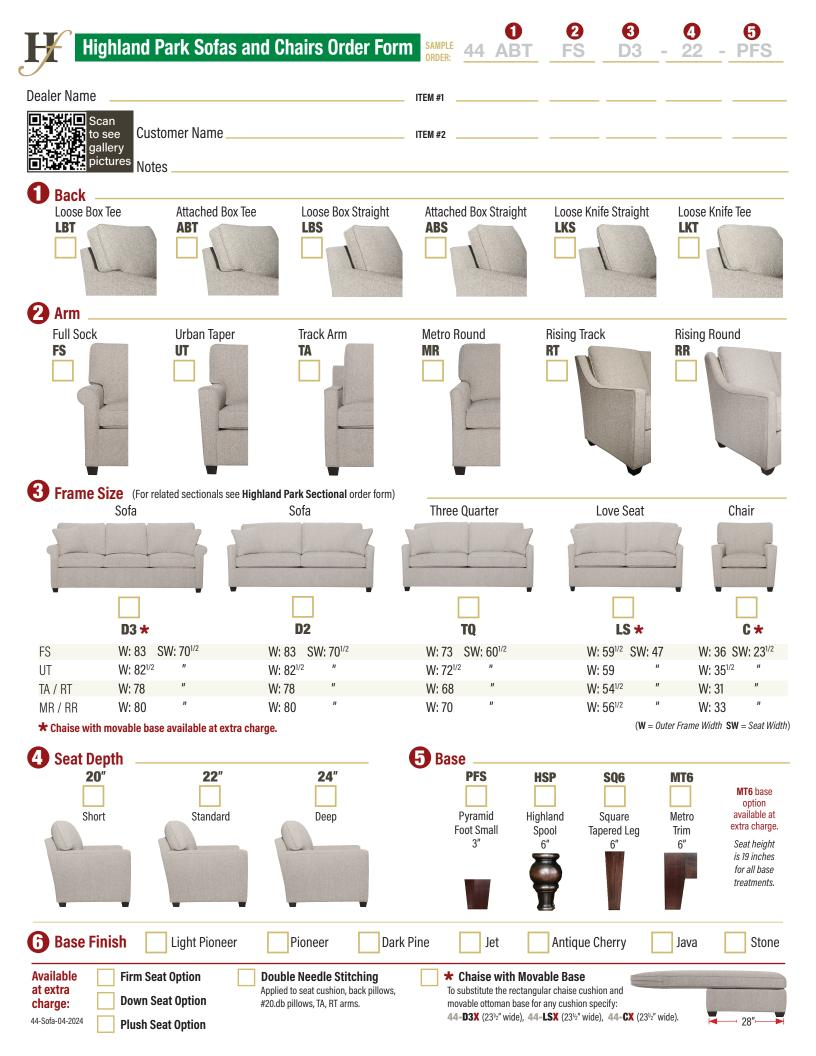
See next page for order form As shown: 44 LBSTA - TQ - 22 - SQ6 A member of the **Highland Park Custom Collection**, which looks back to the mid-century with simple lines and smaller scaled pieces. The collection can be both contemporary and traditional.

Click Here

or scan the code below to see this frame in different fabrics and download images.









Highland Park Sofas and Chairs Your design. Our craftsmanship



Series 44: Dimensions

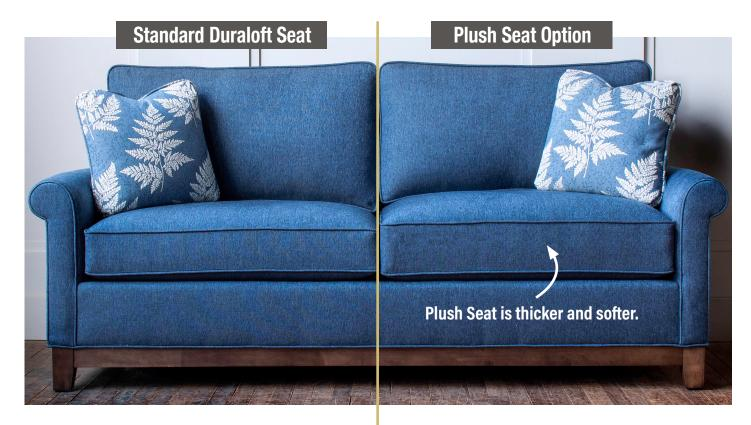
Width	Cushion Width	Full Sock	Urban Taper	Track Arm	Metro Round	Rising Track	Rising Round
Sofa *	231/2	W: 83	W: 82 ^{1/2}	W: 78	W: 80	W: 78	W: 80
(D3)		SW: 70 ^{1/2}	SW: 70 ^{1/2}	SW: 70 ^{1/2}	SW: 70 ^{1/2}	SW: 70 ^{1/2}	SW: 70 ^{1/2}
Sofa	35 ^{1/4}	W: 83	W: 82 ^{1/2}	W: 78	W: 80	W: 78	W: 80
(D2)		SW: 70 ^{1/2}	SW: 70 ^{1/2}	SW: 70 ^{1/2}	SW: 70 ^{1/2}	SW: 70 ^{1/2}	SW: 70 ^{1/2}
Sofa	301/4	W: 73	W: 72 ^{1/2}	W: 68	W: 70	W: 68	W: 70
(TQ)		SW: 60 ^{1/2}	SW: 60 ^{1/2}	SW: 60 ^{1/2}	SW: 60 ^{1/2}	SW: 60 ^{1/2}	SW: 60 ^{1/2}
Loveseat	* 23 ^{1/2}	W: 59 ^{1/2}	W: 59	W: 54 ^{1/2}	W: 56 ^{1/2}	W: 54 ^{1/2}	W: 56 ^{1/2}
(LS)		SW: 47	SW: 47	SW: 47	SW: 47	SW: 47	SW: 47
Chair *	23 ^{1/2}	W: 36	W: 35 ^{1/2}	W: 31	W: 33	W: 31	W: 33
(C)		SW: 23 ^{1/2}	SW: 23 ^{1/2}	SW: 23 ^{1/2}	SW: 23 ^{1/2}	SW: 23 ^{1/2}	SW: 23 ^{1/2}
۶ ۱	SD (Seat Depth) SD with Chaise D (overall Depth) D with Chaise	SD: 20 22 24 48 50 52 D: 33 35 37 61 63 65	SD: 20 22 24 48 50 52 D: 33 35 37 61 63 65	SD: 20 22 24 48 50 52 D: 33 35 37 61 63 65	SD: 20 22 24 48 50 52 D: 33 35 37 61 63 65	SD: 20 22 24 48 50 52 D: 35 37 39 63 65 67	SD: 20 22 24 48 50 52 D: 35 37 39 63 65 67
Height		H: 36 SH: 19 AH: 25	H: 36 SH: 19 AH: 24 ^{1/2}	H: 36 SH: 19 AH: 24	H: 36 SH: 19 AH: 24 ^{1/2}	H: 38 SH: 19 AH: 24	H: 38 SH: 19 AH: 24 ^{1/2}

* Chaise available with rectangular cushion and movable base.

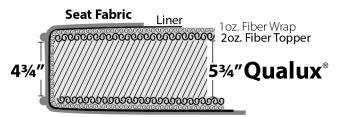


Plush Seat Option

For Brighton, Highland Park, Madison and Tight Back Custom Collections



Duraloft Seat Construction



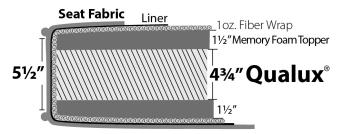
Standard on: Madison Brighton Tight Back Highland Park*

*Note: Highland Park uses $4 \frac{3}{4}$ " Qualux[®]. Between welts is $4 \frac{3}{4}$ " - same as others.

Firm Seat Option

Construction same as standard, except Qaulux[®] polyfoam is firmer.

Plush Seat Option Construction



Plush Seat Features

- · Finished seat is thicker than Standard
- Memory foam creates softer luxurious sit

Plush Seat Option available only on: **Madison Brighton Tight Back Highland Park*** *Note: Highland Park uses uses 4 ¼" Qualux®. Between welts is 5 ½" - same as others.

See price list for Plush Seat Option price.



Options



Proudly made with care in the U.S.A. since 1899

HallaganFineFurniture.com