Madison Scoop



Standard Features

- Loose/Attached back
- Duraloft seat cushion
- Hand tied/Hard edge

Product Overview

- Shown with **scoop arm** (other arms available)
- 7 widths plus chaise options
- 3 seat depths
- 10 legs, 7 finishes
- 2 back heights: 37 or 40"
- Loose or attached back options
- Optional double needle stitch
- Optional contrast welt
- Optional nailhead trim

Product Dimensions

• Outside:	Depth	D: 33, 35, or 37					
	Height	H: 37 or 40					
 Inside: 	Seat Depth	SD: 20, 22, or 24					
	Seat Height	SH: 19" for all base treatments					
Available Frames:							
	Chair: 38"						
	Chair and 1/2: 49"						
	Love Seat: 62"						
	3/4 Sofa: 74″						
	Sofa: 79″						
	Long Sofa: 85"						
	Grand Sofa: 97"						
	Sectional						
Notoo							

Notes

See next page for order form As shown: 74 AKN - SC - C - 22 - SP A member of the **Madison Custom Collection**: a traditional offering with full round arms and backs; the square track arm can lean toward transitional styling.

Click Here

or scan the code below to see this frame in different fabrics and download images.





Madiso	n Sofas and Ch	airs - Order F	orm SAMPLE 7	4 <u>H</u> L	BT F	<u>S - C</u>	24 - SP
Dealer Name			ITEM #1				
gallery	ustomer Name		ITEM #2				
Back Height	74 Standard	Ű	Back (BT and BS only) Back option adds 3" to	overall height:	37"		40"
2 Attachment	L Loose	A Attache	ed		Standard	29" 34"	High Back
Style KN Knife Edg		BS Box Straigh	t Arm	TA Track Arm 4 ^{1/2} " track	FS Ful	Sock	SC Scoop
(For sectionals see Madison Sectional order form) All sofas come with 1 pair of #20.db (down blend)	Sofas		Three Quarters	Love	Seat (Chair and a Half	Chair
pillows standard. GD 🛪		D	TQ	L	;*	HC	C *
Track Arm W: 92 SW: 8		W: 74 SW: 63	W: 69 SW: 58	W: 57 S		/: 44 ^{1/2} SW: 34	W: 33 ^{1/2} SW: 23
Full SockW: 98ScoopW: 97	"W: 86 " "W: 85 "	W: 80 " W: 79 "	W: 75 " W: 74 "	W: 63 W: 62		/: 50 ^{1/2} " /: 49 ^{1/2} "	W: 39 ^{1/2} " W: 38 ^{1/2} "
	VV. 05	VV.79	VV. 74	W: 02			ame Width SW = Seat Width
Seat Depth _ Base	20" Short	22" Stan	dard 2	4" Deep		novable base ava	tangular cushion and ailable at extra charge. – 28" — ►I
	FL BA	DB HS5	SP	LSP N	1L I	DS M	T5
] [MT5 base option
	amid Bun	Double Highlar					available at extro extra charge.
	Large Apple 3" 3"	Bun Spool 3" 5"	5"	Spool L 5" y	eg S 5"		im Seat height is 5" 19 inches for all base treatments.
B Base Finish	Light Pioneer	Pioneer	Dark Pine	Jet	Antique Che	erry 📃 Ja	ava Stone
Available at Fine stra charge:	rm Seat Option	Double Needle S		Chaise with Mo		n and movable otto	man base for a seat cushion

Down Seat Option Plush Seat Option

74-Sofa-04-2024

Applied to seat cushion, back pillows, #20.db (down blend) pillows, TA arm

To substitute the rectangular chaise cushion and movable ottoman base for a seat cushion specify: **74-GDX** (27" wide), **74-LDX** (23" wide), **74-LSX** (23" wide), **74-CX** (23" wide).

0

Madison Custom Sofas and Chairs Your design. Our craftsmanship



Series 74: Dimensions

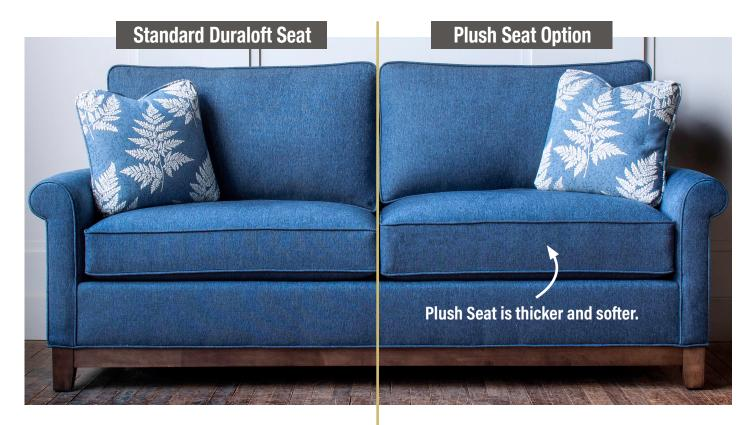
Width Cushion Width		Track Arm	Full Sock	Scoop	
Sofa (GD) *	27	W: 92 SW: 81	W: 98 SW: 81	W: 97 SW: 81	
Sofa (LD) * 23		W: 80	W: 86	W: 85	
		SW: 69	SW: 69	SW: 69	
Sofa (D)	21	W: 74	W: 80	W: 79	
		SW: 63	SW: 63	SW: 63	
Sofa (TQ) 29		W: 69	W: 75	W: 74	
		SW: 58	SW: 58	SW: 58	
Loveseat *	23	W: 57	W: 63	W: 62	
(LS)		SW: 46	SW: 46	SW: 46	
Chair and	34	W: 44 ^{1/2}	W: 50 ^{1/2}	W: 49 ^{1/2}	
a Half (HC)		SW: 34	SW: 34	SW: 34	
Chair (C) \star	23	W: 33 ^{1/2}	W: 39 ^{1/2}	W: 38 ^{1/2}	
		SW: 23	SW: 23	SW: 23	
Depth	SD (Seat Depth)	SD:20 22 24	SD: 20 22 24	SD: 20 22 24	
	SD with Chaise	48 50 52	48 50 52	48 50 52	
	D (overall Depth)	D: 33 35 37	D: 33 35 37	D: 33 35 37	
	D with Chaise	61 63 65	61 63 65	61 63 65	
Height	74	H: 37	H: 37	H: 37	
U	74H	H: 40	H: 40	H: 40	
		SH: 19	SH: 19	SH: 19	
		AH: 24	AH: 24	AH: 25	

*** Chaise available** with rectangular cushion and movable base.

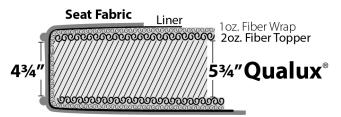


Plush Seat Option

For Brighton, Highland Park, Madison and Tight Back Custom Collections



Duraloft Seat Construction



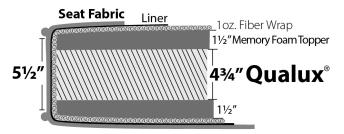
Standard on: Madison Brighton Tight Back Highland Park*

*Note: Highland Park uses $4 \frac{3}{4}$ " Qualux[®]. Between welts is $4 \frac{3}{4}$ " - same as others.

Firm Seat Option

Construction same as standard, except Qaulux[®] polyfoam is firmer.

Plush Seat Option Construction



Plush Seat Features

- · Finished seat is thicker than Standard
- Memory foam creates softer luxurious sit

Plush Seat Option available only on: **Madison Brighton Tight Back Highland Park*** *Note: Highland Park uses uses 4 ¼" Qualux®. Between welts is 5 ½" - same as others.

See price list for Plush Seat Option price.



Options



Proudly made with care in the U.S.A. since 1899

HallaganFineFurniture.com