

Standard Features

Loose/Attached back

Duraloft seat cushion

Hand tied/Hard edge

Armside hold down

clips on bench seat

• 1 Pair #20 pillows

Product Overview

• Shown with **scoop arm** (other arms available)

• 7 widths plus chaise options

3 seat depths

• 10 legs, 7 finishes

• 2 back heights: 37 or 40"

Loose or attached back options

Optional double needle stitch

Optional contrast welt

• Optional nailhead trim

Product Dimensions

• Outside: Depth

D: 33, 35, or 37 Height H: 37 or 40

Inside: Seat Depth

SD: 20, 22, or 24 SH: 19" for all base treatments

Seat Height

• Available Frames:

Chair: 39" Chair and 1/2: 50" Love Seat: 63" 3/4 Sofa: 75" Sofa: 80" Long Sofa: 86" Grand Sofa: 98"

Sectional

Notes

See next page for order form

As shown: 74 AKN - SC - GD - 22 - SP

A member of the Madison Custom Collection: a traditional offering with full round arms and backs; the square track arm can lean toward transitional styling.

Click Here

or scan the code below to see this frame in different fabrics and download images.





H	Madison So	fas and Cha	irs - Order For	m SAMPLE 74	H L B1	FS - C	24 - SP
Dealer Na	me			ITEM #1			
	Scan to see Custom gallery pictures Notes _	er Name		ITEM #2			
1 Bac	ck Height [74 Standard	-	s (BT and BS only) s option adds 3" to ov	erall height:	37"	40"
2 Atta	achment [L Loose	A Attached			29" 34" Standard	High Back
3 Style	KN Knife Edge (unavailable as 74H)	BT Box Tee	BS Box Straight	Arm [Track Arm 41/2" track	FS Full Sock	SC Scoop
(For sectional Madison Secorder form) All sofas con with 1 pair of #20.db (dow	ne f	Sofas		Three Quarters	Love Seat	Chair and a Half	Chair
pillows stand Track Arm	dard. GD *	LD ★ W: 80 SW: 69	D W: 74 SW: 63	TQ W: 69 SW: 58	LS * W: 57 SW: 46	HC W: 44 ^{1/2} SW: 34	C * W: 33 ^{1/2} SW: 23
Full Sock Scoop	W: 98 " W: 97 "	W: 86 " W: 85 "	W: 80 " W: 79 "	W: 75 " W: 74 "	W: 63 " W: 62 "	W: 50 ^{1/2} " W: 49 ^{1/2} "	W: 39 ^{1/2} " W: 38 ^{1/2} "
	t Depth	, 00	1		02		me Width SW = Seat Width
7 Bas	20"	Short	22" Standard	24"	Deep	movable base ava	angular cushion and ilable at extra charge. - 28"
RI		ВА	DB HS5	SP	LSP ML	DS M	[5 MT5
Rou	nd Pyramid	Bun	Double Highland	Spool L	ondon Metro	Dress Maker Me	base option available at tro extra charge.
Bu 2 ^{1/}	n Foot Large	Apple 3"	Bun Spool 5"		Spool Leg 5" 5"	Skirt Tri 9" 5	m Seat height is
							base treatments.
8 Bas	e Finish 🔲 L	ight Pioneer	Pioneer	Dark Pine	Jet Antiq	ue Cherry 🔲 Ja	va Stone
Available extra cha 74-Sofa-04-2024	rge: Down Se	at Option eat Option eat Option	Double Needle Stite Applied to seat cushion, b: #20.db (down blend) pillov	ack pillows, To su		Base ise cushion and movable otton LDX (23" wide), 74-LSX (23" v	



Madison Custom Sofas and Chairs

Your design. Our craftsmanship



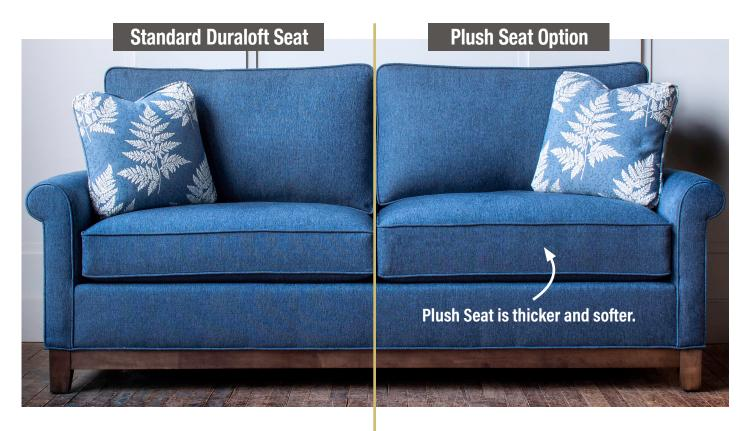
Series 74: Dimensions

		Selles 14. Dilliell		
Width	Cushion Width	Track Arm	Full Sock	Scoop
Sofa (GD) *	27	W: 92	W: 98	W: 97
		SW: 81	SW: 81	SW: 81
Sofa (LD) *	23	W: 80	W: 86	W: 85
		SW: 69	SW: 69	SW: 69
Sofa (D)	21	W: 74	W: 80	W: 79
		SW: 63	SW: 63	SW: 63
Sofa(TQ)	29	W: 69	W: 75	W: 74
		SW: 58	SW: 58	SW: 58
Loveseat *	23	W: 57	W: 63	W: 62
(LS)		SW: 46	SW: 46	SW: 46
Chair and	34	W: 44 ^{1/2}	W: 50 ^{1/2}	W: 49 1/2
a Half (HC)		SW: 34	SW: 34	SW: 34
Chair (C) *	23	W: 33 ^{1/2}	W: 39 1/2	W: 38 ^{1/2}
		SW: 23	SW: 23	SW: 23
Depth	SD (Seat Depth)	SD:20 22 24	SD: 20 22 24	SD: 20 22 24
	SD with Chaise	48 50 52	48 50 52	48 50 52
	D (overall Depth)	D: 33 35 37	D: 33 35 37	D: 33 35 37
	D with Chaise	61 63 65	61 63 65	61 63 65
Height	74	H: 37	H: 37	H: 37
	74H	H: 40	H: 40	H: 40
		SH: 19	SH: 19	SH: 19
		AH: 24	AH: 24	AH: 25

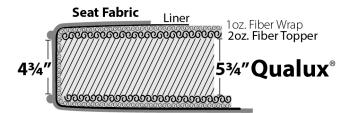
^{*} Chaise available with rectangular cushion and movable base.



For Brighton, Highland Park, Madison and Tight Back Custom Collections



Duraloft Seat Construction



Standard on:

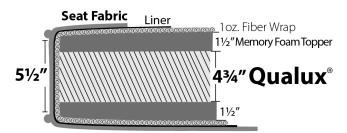
Madison Brighton Tight Back Highland Park*

*Note: Highland Park uses 4 3/4" Qualux®. Between welts is 4 3/4" - same as others.

Firm Seat Option

Construction same as standard, except Qaulux® polyfoam is firmer.

Plush Seat Option Construction



Plush Seat Features

- Finished seat is thicker than Standard
- Memory foam creates softer luxurious sit

Plush Seat Option available only on:

Madison

Brighton

Tight Back

Highland Park*

*Note: Highland Park uses uses $4 \frac{1}{4}$ " Qualux®. Between welts is $5 \frac{1}{2}$ " - same as others.

See price list for Plush Seat Option price.



Finishes
















Nail Head







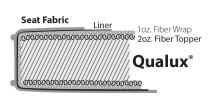




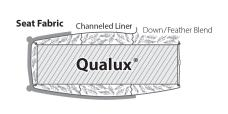


Cushions

Standard / Firm

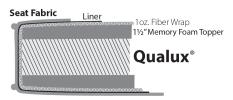


Down



Plush

For Brighton, Highland Park, Madison and Tight Back Custom Collections only.



Welt or Double Needle

Self Welt



Contrast Welt



Double Needle



Arm Pillows

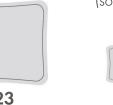
(sold by pair)



#20 14" x 14" 17" × 17"



20" x 20"



Kidney Pillows

(sold as singles)







#10 11" x 19"



#4 11" x 25"