

#### **Standard Features**

Loose/Attached back

Armside hold down

Duraloft seat cushion

clips on bench seat

Hand tied/Hard edge

• 1 Pair #20 pillows

#### **Product Overview**

• Shown with **track arm** (other arms available)

• 7 widths plus chaise options

• 3 seat depths

10 legs, 7 finishes

• 2 back heights: 37 or 40"

Loose or attached back options

Optional double needle stitch

Optional contrast welt

• Optional nailhead trim

#### **Product Dimensions**

Outside: Depth

D: 33, 35, or 37

Height

H: 37 or 40

• Inside: Seat Depth

SD: 20, 22, or 24

Seat Height

SH: 19" for all base treatments

• Available Frames:

Chair: 33"

Chair and 1/2: 44" Love Seat: 57" 3/4 Sofa: 69" Sofa: 74" Long Sofa: 80"

Grand Sofa: 80"

Sectional

#### Notes

See next page for order form

As shown: 74 LBS - TA - LD - 22 - ML

A member of the **Madison Custom Collection**: a traditional offering with full round arms and backs; the square track arm can lean toward transitional styling.

#### **Click Here**

or scan the code below to see this frame in different fabrics and download images.





H	Madison So	fas and Cha	irs - Order For	m SAMPLE 74	H L B1	FS - C	24 - SP
Dealer Na	me			ITEM #1			
	Scan to see Custom gallery pictures Notes _	er Name		ITEM #2			
1 Bac	ck Height [	<b>74</b> Standard	-	s (BT and BS only) s option adds 3" to ov	erall height:	37"	40"
2 Atta	achment [	L Loose	<b>A</b> Attached			29" 34" Standard	High Back
3 Style	KN Knife Edge (unavailable as 74H)	BT Box Tee	BS Box Straight	Arm [	Track Arm  41/2" track	FS Full Sock	SC Scoop
(For sectional Madison Secorder form)  All sofas con with 1 pair of #20.db (dow	ne f	Sofas		Three Quarters	Love Seat	Chair and a Half	Chair
pillows stand Track Arm	dard. GD *	<b>LD ★</b> W: 80 SW: 69	<b>D</b> W: 74 SW: 63	<b>TQ</b> W: 69 SW: 58	<b>LS *</b> W: 57 SW: 46	<b>HC</b> W: 44 <sup>1/2</sup> SW: 34	<b>C *</b> W: 33 <sup>1/2</sup> SW: 23
Full Sock Scoop	W: 98 " W: 97 "	W: 86 " W: 85 "	W: 80 " W: 79 "	W: 75 " W: 74 "	W: 63 " W: 62 "	W: 50 <sup>1/2</sup> " W: 49 <sup>1/2</sup> "	W: 39 <sup>1/2</sup> " W: 38 <sup>1/2</sup> "
	t Depth	, 00	1		02		me Width <b>SW</b> = Seat Width
<b>7</b> Bas	20"	Short	22" Standard	24"	Deep	movable base ava	angular cushion and ilable at extra charge.  - 28"
RI		ВА	DB HS5	SP	LSP ML	DS M	<b>[5</b> MT5
Rou	nd Pyramid	Bun	Double Highland	Spool L	ondon Metro	Dress Maker Me	base option available at tro extra charge.
Bu 2 <sup>1/</sup>	n Foot Large	Apple 3"	Bun Spool 5"		Spool Leg 5" 5"	Skirt Tri 9" 5	m Seat height is
							base treatments.
<b>8</b> Bas	e Finish 🔲 L	ight Pioneer	Pioneer	Dark Pine	Jet Antiq	ue Cherry 🔲 Ja	va Stone
Available extra cha 74-Sofa-04-2024	rge: Down Se	at Option eat Option eat Option	Double Needle Stite Applied to seat cushion, b: #20.db (down blend) pillov	ack pillows, To su		Base ise cushion and movable otton LDX (23" wide), <b>74-LSX</b> (23" v	



# Madison Custom Sofas and Chairs

Your design. Our craftsmanship



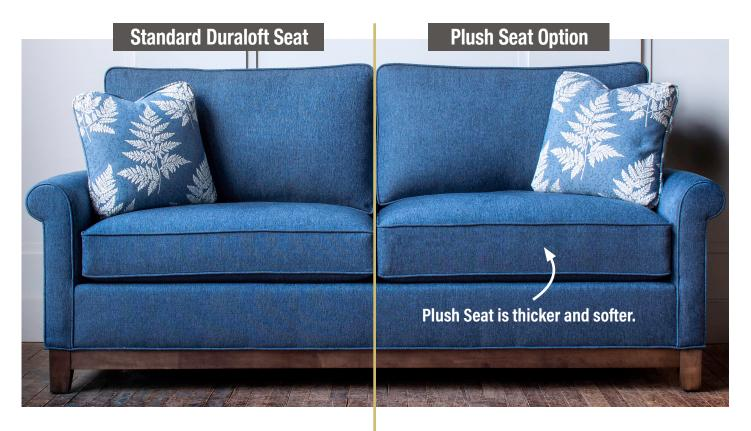
Series 74: Dimensions

		Selles 14. Dilliell		
Width	Cushion Width	Track Arm	Full Sock	Scoop
Sofa (GD) *	27	W: 92	W: 98	W: 97
		SW: 81	SW: 81	SW: 81
Sofa (LD) *	23	W: 80	W: 86	W: 85
		SW: 69	SW: 69	SW: 69
Sofa (D)	21	W: 74	W: 80	W: 79
		SW: 63	SW: 63	SW: 63
Sofa(TQ)	29	W: 69	W: 75	W: 74
		SW: 58	SW: 58	SW: 58
Loveseat *	23	W: 57	W: 63	W: 62
(LS)		SW: 46	SW: 46	SW: 46
Chair and	34	W: 44 <sup>1/2</sup>	W: 50 <sup>1/2</sup>	W: 49 1/2
a Half (HC)		SW: 34	SW: 34	SW: 34
Chair (C) *	23	W: 33 <sup>1/2</sup>	W: 39 1/2	W: 38 <sup>1/2</sup>
		SW: 23	SW: 23	SW: 23
Depth	SD (Seat Depth)	SD:20 22 24	SD: 20   22   24	SD: 20   22   24
	SD with Chaise	48 50 52	48 50 52	48 50 52
	<b>D</b> (overall Depth)	D: 33   35   37	D: 33   35   37	D: 33   35   37
	D with Chaise	61   63   65	61   63   65	61 63 65
Height	74	H: 37	H: 37	H: 37
	74H	H: 40	H: 40	H: 40
		SH: 19	SH: 19	SH: 19
		AH: 24	AH: 24	AH: 25

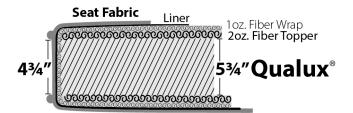
<sup>\*</sup> Chaise available with rectangular cushion and movable base.



For Brighton, Highland Park, Madison and Tight Back Custom Collections



#### **Duraloft Seat Construction**



#### Standard on:

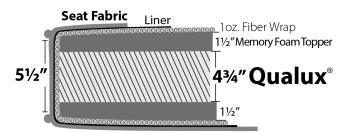
Madison Brighton Tight Back Highland Park\*

\*Note: Highland Park uses 4 3/4" Qualux®. Between welts is 4 3/4" - same as others.

## **Firm Seat Option**

Construction same as standard, except Qaulux® polyfoam is firmer.

### **Plush Seat Option Construction**



#### **Plush Seat Features**

- Finished seat is thicker than Standard
- Memory foam creates softer luxurious sit

Plush Seat Option available only on:

Madison

**Brighton** 

**Tight Back** 

**Highland Park\*** 

\*Note: Highland Park uses uses  $4 \frac{1}{4}$ " Qualux®. Between welts is  $5 \frac{1}{2}$ " - same as others.

See price list for Plush Seat Option price.



# **Finishes**
















# Nail Head







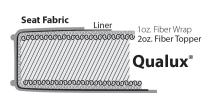




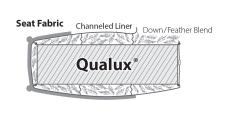


# **Cushions**

Standard / Firm

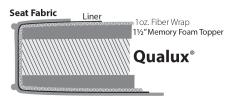


#### Down



#### Plush

For Brighton, Highland Park, Madison and Tight Back Custom Collections only.



# **Welt or Double Needle**

**Self Welt** 



**Contrast Welt** 



Double Needle



# Arm Pillows

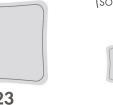
(sold by pair)



#20 14" x 14" 17" × 17"



20" x 20"



# **Kidney Pillows**

(sold as singles)







#10 11" x 19"



#4 11" x 25"